SPIROL[°] WHITE PAPER

Solid Pin Retention Features by Jeff Greenwood, Product Sales Engineer - Pins SPIROL International Corporation, Danielson, CT, U.S.A.

Solid Pins are commonly used as permanent fasteners in a wide range of applications. They are retained by the harder Solid Pin displacing material in the softer host component(s). There are two primary methods of accomplishing this:

- 1. **Press-fit:** Press-fit dowels and straight pins are typically retained in the assembly by being pressed into holes that are smaller than the pin diameter. The pins are retained by compressing the host material.
- 2. Retention features: Retention features (i.e. knurls and barbs) are often preferred over press-fit dowels because they allow for wider hole tolerances and lower insertion forces during assembly. Knurls and barbs carve into the softer host component, and displace the host material into the valleys of the knurls and barbs. This results in more frictional contact area between the pin and hole, and thus higher retention as compared to simple press-fit doweling.

This White Paper describes the common types of retention features and can serve as a reference tool when designing a new product. There are several types of Solid Pin retention features, and it's beneficial for designers to take advantage of the characteristics associated with each retention feature. The four most common retention features are described below.

Straight Knurls

Straight knurls provide strong resistance to rotational forces but minimal resistance to axial loads. Therefore, straight knurls are often recommended when the pin is used to transmit torque, such as when used as an axle to rotate a wheel. In this type of application, the pin would have a partial knurl equivalent (or shorter) to the thickness of the retaining

component. The mating component could then rotate about the pin's "blank" (non-knurled) section.

Helical Knurls

Like a screw, Solid Pins with helical knurls rotate as they enter the hole and cut into the host component. The helical knurls provide greater surface contact than straight knurls, therefore providing greater resistance to back out. Helical knurls provide resistance to both axial loads and rotational forces. In dynamic applications with solely rotational loads (like the wheel and axle mentioned above), straight knurls are preferred because helical knurls subjected to torque have a propensity to rotate further into or out of the hole - depending on the direction of rotation. In general, helical knurls are the most




versatile among the Solid Pin retention features.

Diamond Knurls

Although they are very common, diamond knurls provide little value compared to the other retention features. Diamond knurls shred the host apart during installation and introduce a risk of particles escaping the hole. While they do provide some

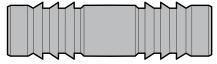
retention, it is minimal. Diamond knurls should be avoided.

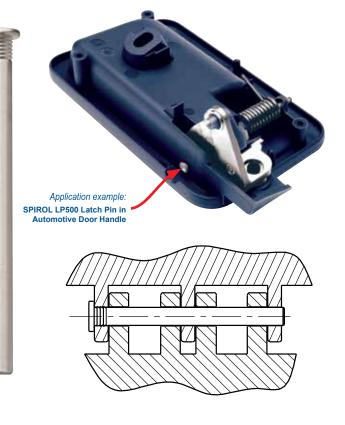


Barbs

Barbs were designed specifically for use in plastic assemblies. The raised barbs are angled backwards, opposite the direction of insertion. The plastic of the host component naturally backfills around the metal barb after installation permanently joining the components together.

Barbs provide the greatest retention among the retention features discussed in this White Paper.





Solid Pin Retention Features in Comparison

	Straight Knurls	Helical Knurls	Diamond Knurls	Barbs
Resistance to axial loads	Limited	Good	Limited	Great
Resistance to rotational forces	Great	Good	Limited	
Use in plastic assemblies	✓	✓	✓	\checkmark
Use in non-plastic assemblies	~	~	✓	



SPIROL offers **Application Engineering support!**

SPIROL Application Engineers will review your application needs and work with your design team to recommend the best solution. For technical support, feel free to contact SPIROL directly or start the process by selecting Pinning Applications in our Optimal Application Engineering portal at www.SPIROL.com



© 2021 SPIROL International Corporation

No part of this publication may be reproduced or transmitted in any form or by any means, electronically or mechanically, except as permitted by law, without written permission from SPIROL International Corporation.

Technical Centres

Europe SPIROL United Kingdom

17 Princewood Road Corby, Northants NN17 4ET United Kingdom Tel. +44 1536 444800 Fax. +44 1536 203415

SPIROL France

Cité de l'Automobile ZAC Croix Blandin 18 Rue Léna Bernstein 51100 Reims, France Tel. +33 3 26 36 31 42 Fax. +33 3 26 09 19 76

SPIROL Germany Ottostr. 4 80333 Munich, Germany Tel. +49 89 4 111 905 71 Fax. +49 89 4 111 905 72

SPIROL Spain 08940 Cornellà de Llobregat Barcelona, Spain Tel. +34 93 669 31 78 Fax. +34 93 193 25 43

SPIROL Czech Republic Pražská1847 Slaný 274 01 Czech Republic Tel. +420 313 562 283

SPIROL Poland Aleia 3 Maia 12 00-391 Warszawa, Poland Tel. +48 510 039 345

Americas SPIROL International Corporation 30 Rock Avenue Danielson, Connecticut 06239 U.S.A. Tel. +1 860 774 857

Fax. +1 860 774 2048

SPIROL Shim Division 321 Remington Road Stow, Ohio 44224 U.S.A. Tel. +1 330 920 3655 Fax. +1 330 920 3659

SPIROL Canada

3103 St. Etienne Boulevard Windsor, Ontario N8W 5B1 Canada Tel. +1 519 974 3334 Fax. +1 519 974 6550

SPIROL Mexico

Avenida Avante #250 Parque Industrial Avante Apodaca Apodaca, N.L. 66607 Mexico Tel. +52 81 8385 4390 Fax. +52 81 8385 4391

SPIROL Brazil

Rua Mafalda Barnabé Soliane, 134 Comercial Vitória Martini, Distrito Industrial CEP 13347-610, Indaiatuba, SP, Brazil Tel. +55 19 3936 2701 Fax. +55 19 3936 7121

Asia SPIROL Asia Headquarters

Pacific 1st Floor, Building 22, Plot D9, District D No. 122 HeDan Road Wai Gao Qiao Free Trade Zone Shanghai, China 200131 Tel. +86 21 5046 1451 Fax. +86 21 5046 1540

SPIROL Korea

160-5 Seokchon-Dong Songpa-gu, Seoul, 138-844, Korea Tel. +86 21 5046-1451 Fax. +86 21 5046-1540

email: info-uk@spirol.com

